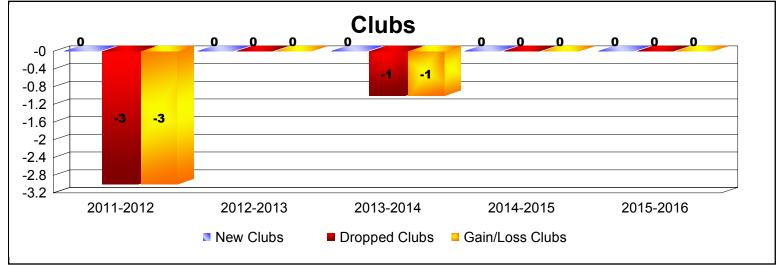
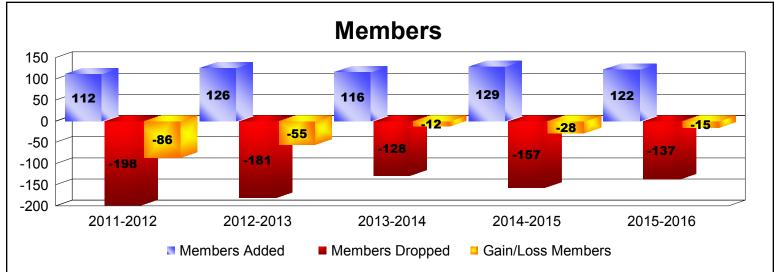
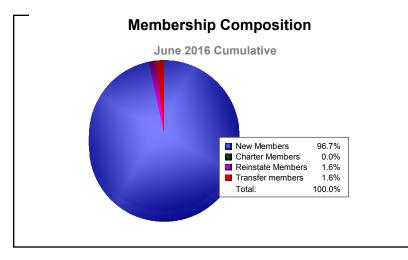
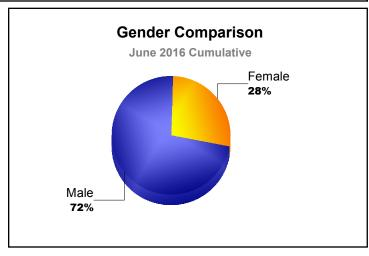
District 5 SE As of June 2016 Cumulative

Year	New Clubs	Dropped Clubs	Gain/ Loss Clubs	New Members	Charter Members	Reinstate Members	Transfer Members	Total Member Added	Total Members Dropped	Gain/ Loss Members
2011-2012	0	-3	-3	104	0	4	4	112	-198	-86
2012-2013	0	0	0	107	0	1	18	126	-181	-55
2013-2014	0	-1	-1	102	0	6	8	116	-128	-12
2014-2015	0	0	0	119	0	6	4	129	-157	-28
2015-2016	0	0	0	118	0	2	2	122	-137	-15
Average	0	-1	-1	110	0	4	7	121	-160	-39









MBR0065 Page 1 of 1 9/15/2016 10:41:12AM